Impacts of Circular Economy Transition – Modelling Results from TransCirc

Hannu Savolainen, Senior Research Scientist Finnish Environment Institute SYKE Boosting Circular Economy – Circular economy advancements from Finland and around the World 30.9.2021



Why study circular economy transition?

Circular economy 'win-win' for EU climate and biodiversity goals

The Finnish presidency has urged member states and the next European Commission to develop the next phase of the EU's circular economy strategy to help meet its climate and biodiversity targets

by Simon Pickstone



• Effects of CE transition?

- For example a win-win?
 - Which scale and scope?
 - With which measures?
 - On what conditions?

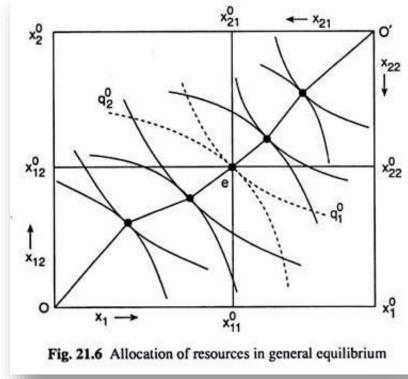


CE transition research with economy-wide modelling

- The transition to a more circular economy involves structural shifts in the economy
 - Reallocation of capital and labor, "winners and losers"
 - Overall effect on GDP

SYKE

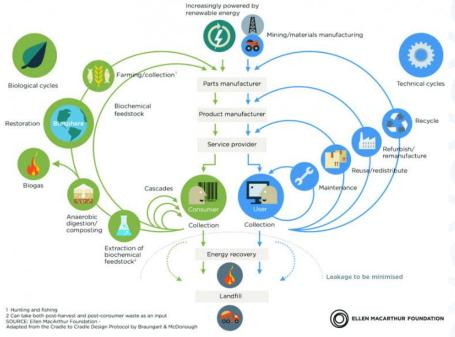
• The need for capturing aggregate economic outcomes, indirect impacts or the essential dynamic nature of the transition



What is a model?

A model is

- An indirect method of inquiry
- A surrogate object about its target (Mäki 2018)
- <u>A</u> model, not <u>THE</u> model (Rodrik 2015)
- Every model possesses strengths and weaknesses
- Every model includes assumptions



Possibilities of modelling

- An economic model can capture
 - Interdependencies
 - Rebound effect
 - Behavior of economic agents
 - Price mechanism
- Evaluation of policy steering, actions, strategies etc. beforehand (ex ante), scenario analysis (what-if)
- Different scopes: industries, consumption, national economy
- Comparability



Pitfalls of modelling

- Too aggregated for analysis of a detailed product or action
- Availability of (price) data?
- Not easy to duplicate

SYKE

- Idealizations and (unrealistic critical) assumptions
- Large systemic changes difficult to model with existing structure
- Failed selection of model (e.g. static model in dynamic research task)
- Models illuminate only a fraction of reality; what is excluded?
 - Casting light = casting shadows (Mäki 2018)
- Insufficient model commentary, failed communication with "the audience"




Photo by <u>Valdemaras D.</u> on <u>Unsplash</u>

Transition Pathways Towards Circular Economy (TRANSCIRC) research project

- 2017–2021, funded by The Academy of Finland
- Main goals

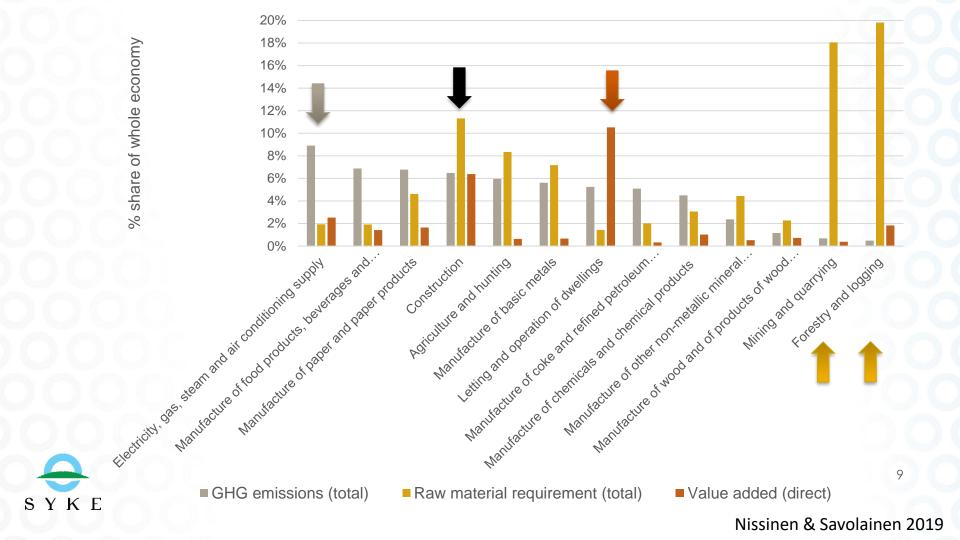
- to <u>identify</u> the current <u>challenges</u> in implementing a circular economy
- to <u>design</u> concrete <u>pathways</u> that consist of different futureoriented CE actions to meet set targets
- To <u>analyse</u> the <u>impacts</u> of the pathways
- Main tools: environmentally-extended economy-wide models
- Two examples of our approaches / studies



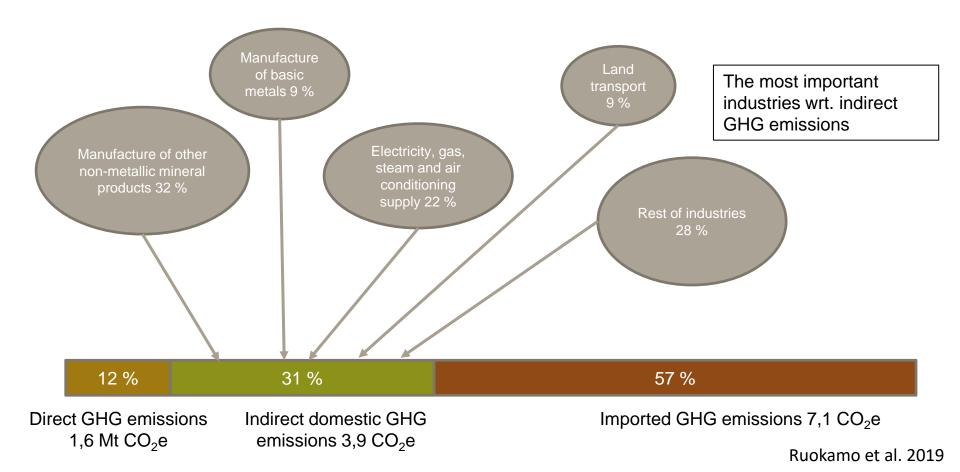
Analysis of the current state of Finnish economy

- Which industries are the most important, when we try to cut GHG emissions with CE actions
- Environmentally-Extended Input-Output model ENVIMAT, data year 2015
- Comparison of industries
 - Life Cycle GHG emissions (total)
 - Raw Material Requirement (total)
 - Value added (direct)
- Analysis of production chain (structural path analysis)





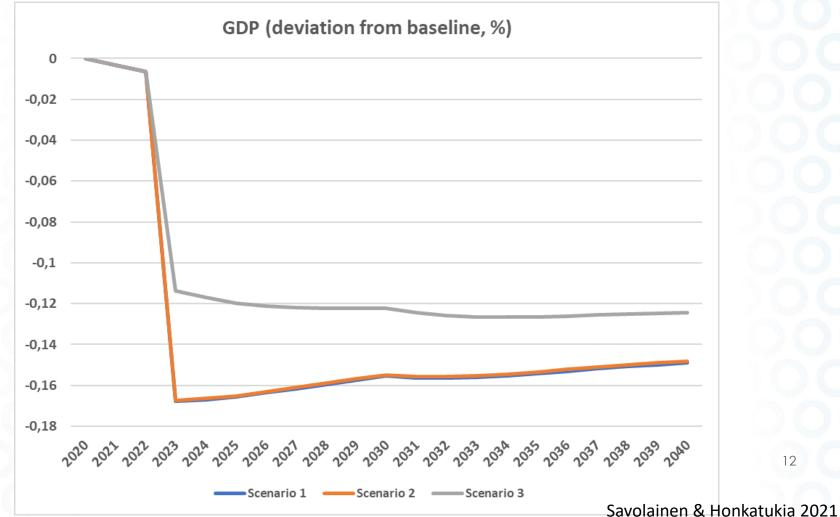
Construction: Life Cycle GHG Emissions in Finland 12,5 Mt CO₂e (2015)



Scenario analysis: Increasing recycling and secondary manufacturing of plastics

- What are possible economic and raw material use effects of increasing plastics recycling to meet recycling targets?
- Environmentally-Extended Dynamic Computable General Equilibrium model FINAGE
- Comparison of three scenarios

- Sce1: Factory investments, increased collection, secondary plastics output, changed input factor use in waste management
- Sce2: Sce1 + tax on incineration
- Sce3: Sce2 + tax subsidy to domestic plastic products
- Effects on GDP and raw material use at national economy level in Finland



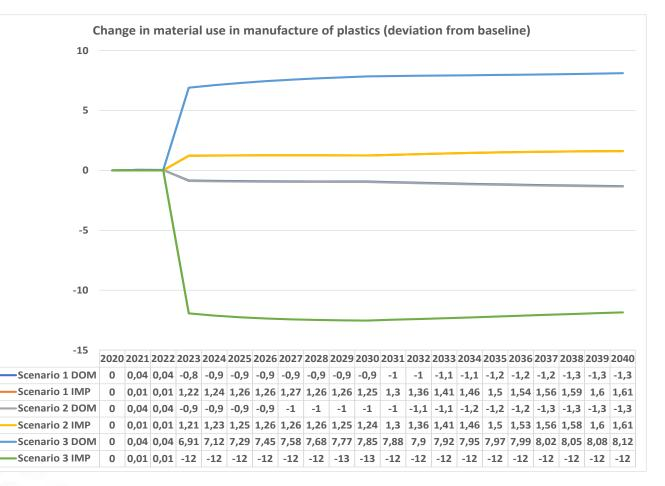
SYKE

12

Savolainen & Honkatukia 2021

Impacts on material flows

SYKE



13

Conclusions

- Models can be useful in evaluating policies ex ante (indirect effects, costs and benefits at economy-wide level)
 - Aggregate results
 - Winners-losers
 - Economy-environment trade-offs or win-wins
- Choose a model according to the task
- Several strengths in analyzing circular economy
- Try to avoid pitfalls!



References

- Nissinen & Savolainen 2019. Carbon footprint and raw material requirement of public procurement and household consumption in Finland. Results from the ENVIMAT-model. Reports of the Finnish Environment Institute 15en / 2019.
- Mäki 2018. Rights and wrongs of economic modelling: refining Rodrik, Journal of Economic Methodology, 25:3, 218-236, DOI: 10.1080/1350178X.2018.1488475.
- Rodrik 2015. Economics Rules: The Rights and Wrongs of The Dismal Science. New York: W.W. Norton.
- Ruokamo et al. 2021. Kiertotalous vähähiilisyyden edistäjänä ja luonnon monimuotoisuuden turvaajana. Publications of the Ministry of the Environment 2021:6, https://julkaisut.valtioneuvosto.fi/handle/10024/162901.
- Savolainen & Honkatukia 2021. From incineration to recycling An economic and environmental assessment of circular economy of plastics in Finland. Conference paper. 24th Annual Conference on Global Economic Analysis, June 2021.



Thank You! Questions?

Contact: hannu.savolainen@syke.fi

